

Xeryon Stages Combination Guide

Xeryon stages can be combined into multi-axis configurations, offering up to 6D positioning solutions. Besides stages, Xeryon offers different mounting solutions, including:

- Product integrated mounting options
- Adapter plates
- Standard brackets, which cover a large array of configurations
- Custom brackets to fit your specific needs

In this document, you can explore the possibilities and find a setup best suited to your project's needs.

Parallel Stage Mounting – integrated solutions & adapter plates

Some configurations don't require any brackets or adapter plates. Xeryon products feature mounting holes which cover basic "stacked" configurations such as XY, ThetaXY, XYTheta, ZTheta. **Please have a look at the "Horizontal Mounting" table**, where these configurations are indicated. If your configuration isn't covered by the standard mounting options, Xeryon can provide a standard or custom adapter plate.

Perpendicular Stage Mounting – L brackets & T bracket

Standard Brackets

Xeryon offers five standard brackets (depicted below). They cover a large array of configurations. **Please have a look at the "Vertical Mounting" table**, which indicates which configurations are standardly provided, and which brackets they require.

Xeryon standard plates and brackets

This table gives an overview of all the standard plates and brackets Xeryon offers. See page 2 for illustrations. None meet your demand? Xeryon offers custom solutions to meet your demands. Please contact our <u>integration team</u> to see what Xeryon could mean for your project.

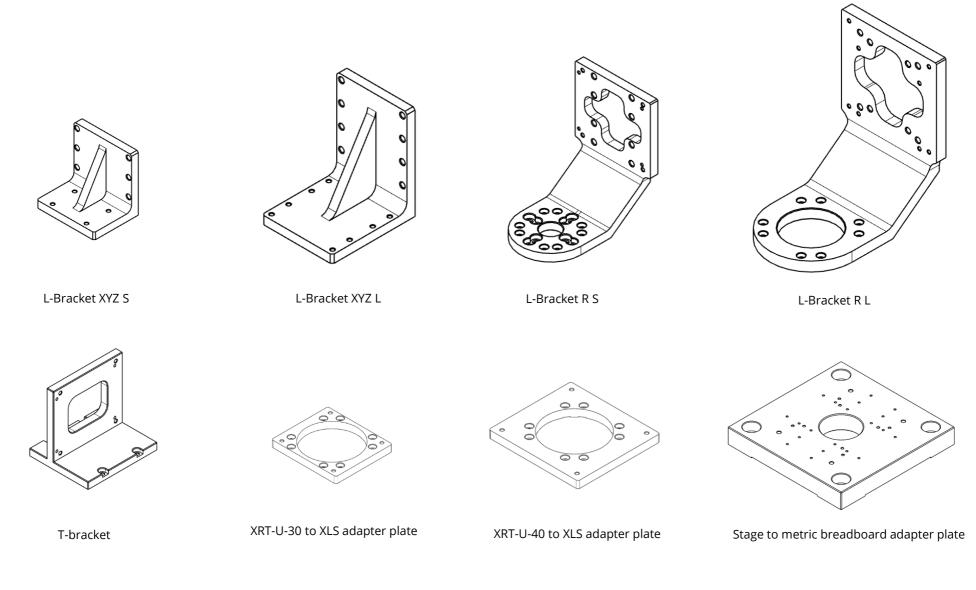
	[mm]		
XERYON	W x D x H		[g]
Name	Dimensions	Material	Mass
L_bracket_XYZ_S	34 x 27.1 x 34	Al	23
L_bracket_XYZ_L	35 x 44 x 48	Al	38
L_bracket_XYZ_R_S	40 x 52.95 x 55.5	Al	27
L_bracket_XYZ_R_L	50 x 67.45 x 72.2	Al	54
T_bracket	40 x 34 x 39	Al	25
XRT-U-30_to_XLS_adapter_plate	40 x 35 x 4	Al	7
XRT-U-40_to_XLS_adapter_plate	50 x 46 x 4	Al	16
Stage_to_metric_breadboard	95 x 95 x 12.7	Al	258

Last updated: Nov. 2024. All specifications are subject to change without prior notice

Disclaimer: The product images shown may be for illustration purposes only and may not be an exact representation of the product.

Xeryon Standard Plates and Brackets

Not sure what you are looking for? Ask our integration team.





Examples of Standard Configurations

Not sure what you are looking for? Ask our integration team. Parallel mounted stages

Perpendicular mounted stages



ThetaXY: an XRT-U-40 with two XLS-1-40's

XY: two XLS-3-60's

XYZ: three XLS-1-40's


XYTheta: two XLS-5-40's with an XRT-U-30

XYTheta: an XRT-U-40 on two XLS-5-60's

ZTheta: an XRT-U-40 on a XVP-80

XYZ: two XLS-5--120's with an XLS-5-60 ThetaTheta: a XRT-U-40 on an XRT-U-60










				Top Stage							
					Linear Stages	5	Rotation Stages				
Parallel Mounting			XLS-1		XLS-3		XRT-U				
				30	40-80	40-120	25	30	40	60	
	Vertical Lifting Platform XVP			x	x	x					
	Linear Stages	XLS-1	30								
a			40-80	x	x						
ı Stagı		XLS-3	40-120		x	x			(not available on XLS-3-40)		
Bottom Stage	Rotation Stages	XRT-U	25					•			
ß			30								
			40								
			60								
				X	= integrated ali = standard ada	pter plate requir ter plate require					

			Top Stage									
	XERYON		Linear Stages					Rotation Stages				
Perpendicular Mounting			XVS-1			XVS-3		XRT-U				
				30	40	60-80	40-60	80-120	25	30	40	60
	Stages	XLS-1	30-80	XYZ S	XYZ S				R S T-bracket	R S T-bracket		
	Linear Stages	XLS-3	40-120	XYZ L	XYZ L		XYZ L		R S T-bracket	R S T-bracket	R L	
tage		XRT-U	25									
Bottom Stage	ו Stages		30	R S	R S				R S	R S		
Bot	Rotation Stages		40	R S	R S		R L		R S	R S	R L	
			60		R L		R L			R L	R L	
	Vertical Lifting Platforms: XVP 80									R L	R L	



= standard configuration available with L-brackets "R S", "R L", "XYZ S", "XYZ L" or the T-bracket = setup not advised, contact our sales department for any enquiries